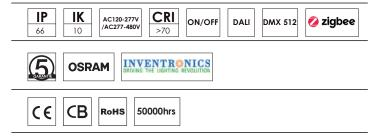
# FLOOD LIGHT



#### LX-FL-07-G24



#### LED SPORT LIGHT

Sports lighting, Stadium lighting, Sports fields, Car parkes, High mast installations Dock, railway and container yards, Ports and other large scale outdoor applications, Architectural lighting, Landscape lighting, Industrial and commercial exterior lighting Decorative lighting for holidays, tradeshows, exhibitions.


High efficacy and high quality color rendering makes the 3737 and 5050 suitable use in a broad range of applications;

5°/10°/15°/30°/60° Optional;

Leds : OSRAM 3535 SMD5050

IK10 Anti-UV PC Lens > 95% Light Transmission;

High transmittance PC lens, strong protection and good optical function.





www.luxio-lighting.com

## References

Reference	Led Power	Luminous flux	CCT/K	OPTICS	IP Rating	Weight	Dimensions
LX-FL-07-G24	300W	130Lm/w 150Lm/w 170Lm/w	3000K/4000K/5000K /5700K	5°/10°/15°/30°/60°	IP66	16.10kg 15.00kg	H366.10*L578.50*W283.32mm
	400W	150Lm/w 170Lm/w		10°/15°/30°/60°		15.00kg	
	500W	150Lm/w 170Lm/w		10°/15°/30°/60°		15.00kg	
	600W	150Lm/w 170Lm/w		10°/15°/30°/60°		15.20kg	
	800W	150Lm/w 170Lm/w		10°/15°/30°/60°		15.70kg	

Order code : Reference - Power - Luminous flux - CCT/K - Optic

Important : All the specification can be customized as per the project request .

### **Model options**



P1A-Bracket+ Driver box mounted on the lamp body



P3B -Slip fitter + Separate remote installation



P1B-Bracket + Separate remote installation



P4A -Trunnion + Driver box mounted on the lamp body



P2A-Base + Driver box mounted on the lamp body



P4B -Trunnion + Separate remote installation



P2B-Base + Separate remote installation

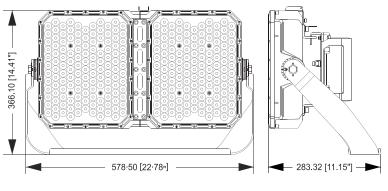


P3A -Slip fitter + Driver box mounted on the lamp body



www.luxio-lighting.com

# Dimensions(mm)



300W/400W/500W/600W/800W-P1A

#### Accessories





www.luxio-lighting.com